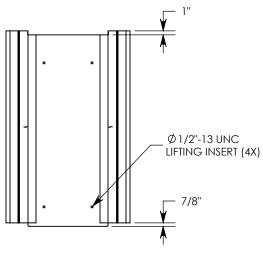
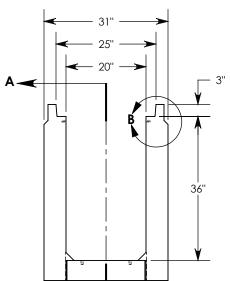
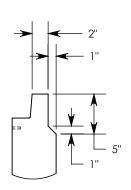
REV. A - JCG - 11/29/2018 - CHANGED TOP RAIL TO 3"

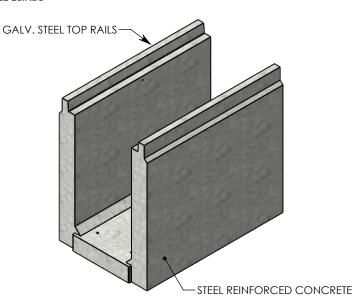
REV. B - SIC - 10/6/2020 - ADDED TOP RAIL REDUCTION FEATURE TO CHANGE TOP RAIL TO 2", WAS 3"; REPLACED RIGHT VIEW WITH SECTION A-A; ADDED DETAIL B

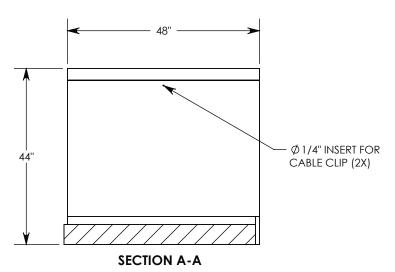






DETAIL B SCALE 1:12





NOTE 1: FOR NON-STANDARD LENGTHS, THE CHANNEL WILL BE

DESIGNATED WITH ITS CORRESPONDING LENGTH MEASUREMENT. IE: 802036HT3 32"

AASHTO H-20 RATED - 32,000 LB. SINGLE AXLE LOAD

DRAWN BY: JESSE GUTTING CREATED DATE: 4/19/2018 REVISION LEVEL: B SAVED DATE: 10/6/2020 SAVED BY: scallahan WEIGHT: MATERIAL: 2219 LBS. CONCRETE



DESCRIPTION:	
HEAVY TRA	AFFIC CHANNEL

DIMENSIONS ARE IN INCHES
TOLERANCES:
FRACTIONAL: ± 1/8"
ANGULAR: ± 2°

CONTACT INFORMATION: EMAIL: INFO@CONCASTINC.COM PHONE: (507) 732-4095 FAX: (507) 732-4094

SHEET 1 OF 1

PART NUMBER:

802036HT3SB